

**Staff Survey Spring Surveys - 2022** 



Report created by Panorama Education



Spring Surveys - 2022 District 86 Social-Emotional Learning: Adult Measures Survey for Teachers and Staff - Spring 2022, Staff Survey



# **Summary**

Topic Description	Results	Benchmark
Feedback and Coaching  Perceptions of the amount and quality of feedback faculty and staff receive.	<b>34%</b> ▼1 since last survey	Oth - 19th percentile compared to others nationally
Professional Learning  Perceptions of the amount and quality of professional growth and learning opportunities available to faculty and staff.	43% o since last survey	20th - 39th percentile compared to others nationally
Professional Learning About Equity  Perceptions of the quantity and quality of equity-focused professional learning opportunities available to faculty and staff.	<b>44%</b> ▼2 since last survey	40th - 59th percentile compared to others nationally
School Leadership  Perceptions of the school leadership's effectiveness.	<b>53%</b> ▼2 since last survey	20th - 39th percentile compared to others nationally
Staff-Leadership Relationships  Perceptions of faculty and staff relationships with school leaders.	61% ▼1 since last survey	20th - 39th percentile compared to others nationally
Well-being Faculty and staff perceptions of their own professional well-being.	66% o	40th - 59th percentile compared to others nationally

since last survey

157 responses



Spring Surveys - 2022 District 86 Social-Emotional Learning: Adult Measures Survey for Teachers and Staff - Spring 2022, Staff Survey



# **Feedback and Coaching**

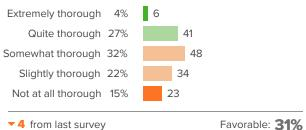


How did people respond?

#### Q.1: How often do you receive feedback on your work? Almost always 2% 55 Frequently 36% Sometimes 29% 45 27 Once in a while 18% 24 Almost never 16%

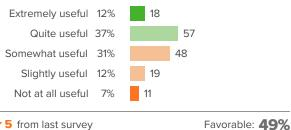
Favorable: 38% ▲ 3 from last survey





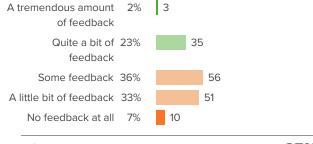
4 from last survey

Q.3: How useful do you find the feedback you receive on your work?



▼ 5 from last survey

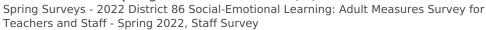




▲ 0 from last survey

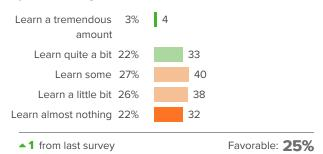
Favorable: 25%







# Q.5: How much do you learn from the evaluation processes at your school?





Spring Surveys - 2022 District 86 Social-Emotional Learning: Adult Measures Survey for Teachers and Staff - Spring 2022, Staff Survey

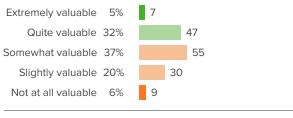


# **Professional Learning**



How did people respond?

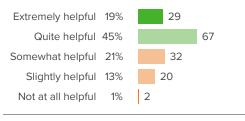
# Q.1: At your school, how valuable are the available professional development opportunities?



▲ 1 from last survey

# Favorable: 36%

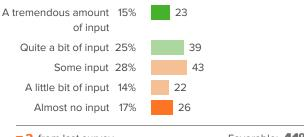
## Q.2: How helpful are your colleagues' ideas for improving your work?



3 from last survey

#### Favorable: 64%

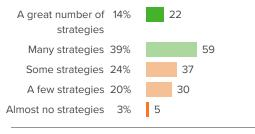
#### Q.3: How much input do you have into individualizing your own professional development opportunities?



2 from last survey

Favorable: 41%

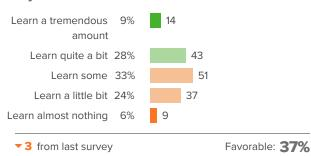
# Q.4: Through working at your school, how many new strategies for your job have you learned?



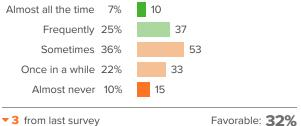
▲ 5 from last survey

Favorable: 53%

#### Q.5: Overall, how much do you learn from the leaders at your school?



## Q.6: How often do your professional development opportunities help you explore new ideas?

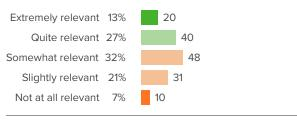




Spring Surveys - 2022 District 86 Social-Emotional Learning: Adult Measures Survey for Teachers and Staff - Spring 2022, Staff Survey

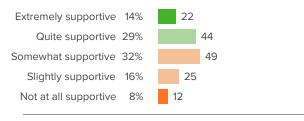


# Q.7: How relevant have your professional development opportunities been to your work?



▲ 3 from last survey Favorable: 40%

# Q.8: Overall, how supportive has the school been of your professional growth?



▲ 3 from last survey Favorable: **43%** 



Spring Surveys - 2022 District 86 Social-Emotional Learning: Adult Measures Survey for Teachers and Staff - Spring 2022, Staff Survey



# **Professional Learning About Equity**



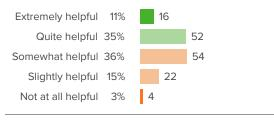
How did people respond?

# Q.1: At your school, how valuable are the equityfocused professional development opportunities?



▼2 from last survey Favorable: **53%** 

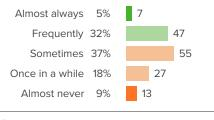
# Q.2: When it comes to promoting culturally responsive practices, how helpful are your colleagues' ideas for improving your practice?



▼3 from last survey

Favorable: 46%

# Q.3: How often do professional development opportunities help you explore new ways to promote equity in your practice?



▲ 2 from last survey

Favorable: **36%** 

# Q.4: Overall, how effective has your school administration been in helping you advance student equity?



4 from last survey

Favorable: 41%



Spring Surveys - 2022 District 86 Social-Emotional Learning: Adult Measures Survey for Teachers and Staff - Spring 2022, Staff Survey

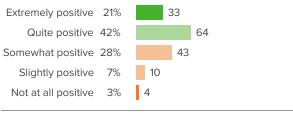


# **School Leadership**



How did people respond?

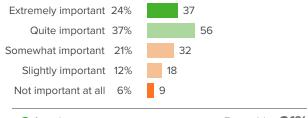
# Q.1: How positive is the tone that school leaders set for the culture of the school?



▼ 1 from last survey

Favorable: 63%

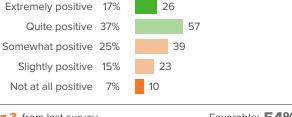
# Q.2: For your school leaders, how important is staff satisfaction?



2 from last survey

Favorable: 61%

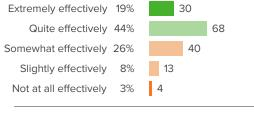
# Q.3: Overall, how positive is the influence of the school leaders on the quality of your work?



▼3 from last survey

Favorable: **54%** 

# Q.4: How effectively do school leaders communicate important information to staff?



▲7 from last survey

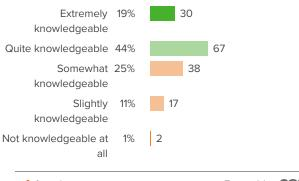
Favorable: **63%** 



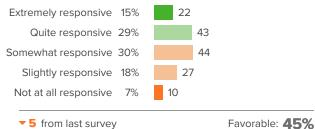
Spring Surveys - 2022 District 86 Social-Emotional Learning: Adult Measures Survey for Teachers and Staff - Spring 2022, Staff Survey



# Q.5: How knowledgeable are your school leaders about what is going on in the school?



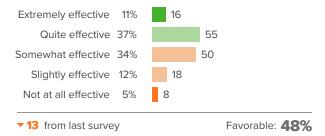




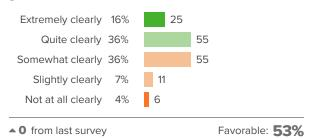
▼1 from last survey

Favorable: 63%

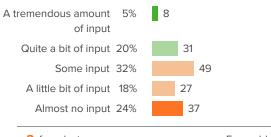
# Q.7: How effective are the school leaders at developing rules for students that facilitate their learning?



Q.8: How clearly do your school leaders identify their goals for the staff?



Q.9: When the school makes important decisions, how much input do staff have?



▼ 2 from last survey

Favorable: 26%



Spring Surveys - 2022 District 86 Social-Emotional Learning: Adult Measures Survey for Teachers and Staff - Spring 2022, Staff Survey



# **Staff-Leadership Relationships**

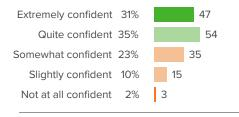


How did people respond?

# Q.1: How friendly are your school leaders toward you? Extremely friendly 37% 57 Quite friendly 39% 60 Somewhat friendly 16% 24 Slightly friendly 7% 11 Not at all friendly 1% 2

▲ 4 from last survey Favorable: **76%** 

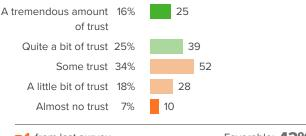
# Q.2: How confident are you that your school leaders have the best interests of the school in mind?



▲ 0 from last survey

Favorable: **66%** 

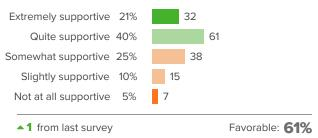
# Q.3: How much trust exists between school leaders and staff?



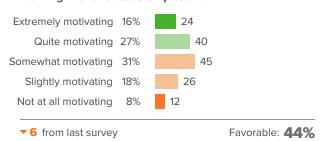
▼1 from last survey

Favorable: **42%** 

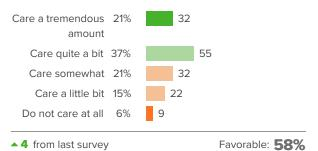
# Q.4: When you face challenges at work, how supportive are your school leaders?



Q.5: At your school, how motivating do you find working with the leadership team?



Q.6: How much do your school leaders care about you as an individual?

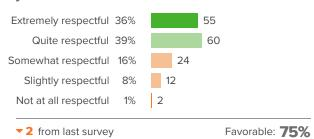




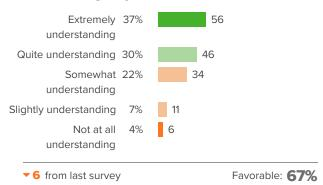
Spring Surveys - 2022 District 86 Social-Emotional Learning: Adult Measures Survey for Teachers and Staff - Spring 2022, Staff Survey



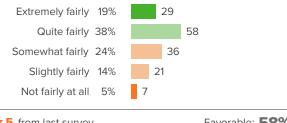
#### Q.7: How respectful are your school leaders towards you?



## Q.8: When challenges arise in your personal life, how understanding are your school leaders?



#### Q.9: How fairly does the school leadership treat the staff?



▼ 5 from last survey

Favorable: 58%



Spring Surveys - 2022 District 86 Social-Emotional Learning: Adult Measures Survey for Teachers and Staff - Spring 2022, Staff Survey

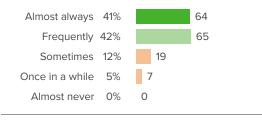


# **Well-being**



How did people respond?

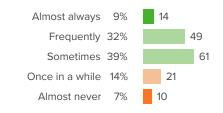
# Q.1: During the past week, how often did you feel engaged at work?



2 from last survey

Favorable: 83%

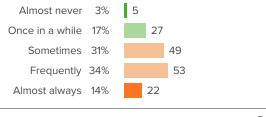
# Q.2: During the past week, how often did you feel excited at work?



▲ 3 from last survey

Favorable: 80%

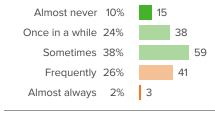
# Q.3: During the past week, how often did you feel exhausted at work?



7 from last survey

Favorable: 21%

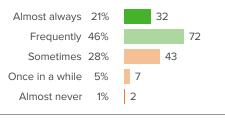
# Q.4: During the past week, how often did you feel frustrated at work?



▼ 4 from last survey

Favorable: 72%

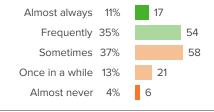
# Q.5: During the past week, how often did you feel happy at work?



4 from last survey

Favorable: 67%

# Q.6: During the past week, how often did you feel hopeful at work?



▼ 2 from last survey

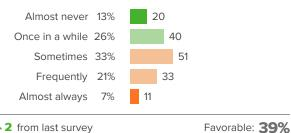
Favorable: **46%** 



Spring Surveys - 2022 District 86 Social-Emotional Learning: Adult Measures Survey for Teachers and Staff - Spring 2022, Staff Survey

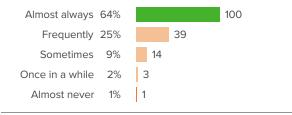






2 from last survey

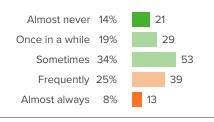
# Q.8: During the past week, how often did you feel safe at work?



2 from last survey

Favorable: 64%

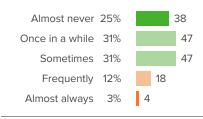
#### Q.9: During the past week, how often did you feel stressed out at work?



▲ 3 from last survey

Favorable: 66%

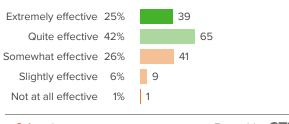
#### Q.10: During the past week, how often did you feel worried at work?



▲ 5 from last survey

Favorable: 86%

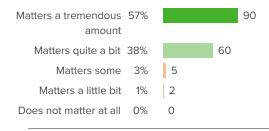
#### Q.11: How effective do you feel at your job right now?



4 from last survey

Favorable: 67%

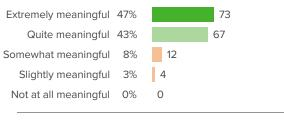
#### Q.12: How much does your work matter to you?



▲ 3 from last survey

Favorable: 96%

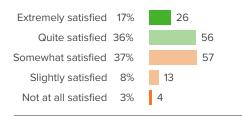
## Q.13: How meaningful for you is the work that you do?



▲ 3 from last survey

Favorable: 90%

#### Q.14: Overall, how satisfied are you with your job right now?



1 from last survey

Favorable: 53%



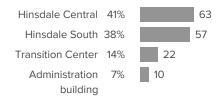
Spring Surveys - 2022 District 86 Social-Emotional Learning: Adult Measures Survey for Teachers and Staff - Spring 2022, Staff Survey



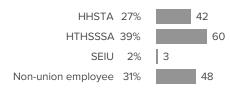
# **Background Questions**

How did people respond?

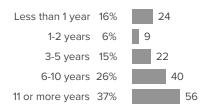
## Q.1: What building are you assigned to?



## Q.2: Which employee group do you belong to?



## Q.3: How many years have you worked in District 86?



#### Q.4: What is your gender?



## Q.5: What is your race or ethnicity?

