

Grades 6-12 Fall 2021



Report created by Panorama Education



Fall 2021 District 86 Social-Emotional Learning: Student Competency & Well-Being Measures Survey - Freshmen 21-22, Grades 6-12



Summary

Topic Description	Results	Compa	Comparison	
Challenging Feelings How frequently students feel challenging emotions, with higher scores indicating less frequent challenging emotions.	56%	55%	Hinsdale Township High School District 86 (IL)	
Emotion Regulation How well students regulate their emotions.	58%	54%	Hinsdale Township High School District 86 (IL)	
Growth Mindset Student perceptions of whether they have the potential to change those factors that are central to their performance in school.	61%	59%	Hinsdale Township High School District 86 (IL)	
Positive Feelings How frequently students feel positive emotions.	65%	63%	Hinsdale Township High School District 86 (IL)	
Self-Efficacy How much students believe they can succeed in achieving academic outcomes.	55%	56%	Hinsdale Township High School District 86 (IL)	
Self-Management How well students manage their emotions, thoughts, and behaviors in different situations.	82%	79%	Hinsdale Township High School District 86 (IL)	
Social Awareness How well students consider the perspectives of others and empathize with them.	74 %	70%	Hinsdale Township High School District 86 (IL)	
Supportive Relationships How supported students feel through their relationships with friends, family, and adults at school.	85%	84%	Hinsdale Township High School District 86 (IL)	

523 responses

Fall 2021 District 86 Social-Emotional Learning: Student Competency & Well-Being Measures Survey - Freshmen 21-22, Grades 6-12



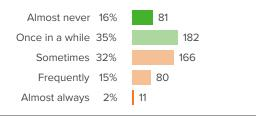
Challenging Feelings

56%523 responses

District average: 55% Hinsdale Township High School
District 86 (IL)

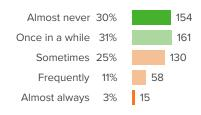
How did people respond?

Q.1: During the past week, how often did you feel angry?



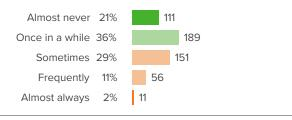
Favorable: 51%

Q.2: During the past week, how often did you feel lonely?



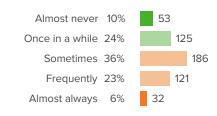
Favorable: 61%

Q.3: During the past week, how often did you feel sad?



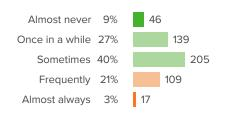
Favorable: **58%**

Q.4: During the past week, how often did you feel worried?



Favorable: 34%

Q.5: During the past week, how often did you feel frustrated?



Favorable: 76%





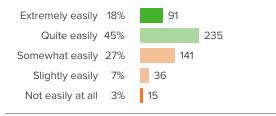
Emotion Regulation

Your average
58%
523 responses

District average: **54%** Hinsdale Township High School District 86 (IL)

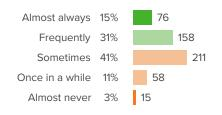
How did people respond?

Q.1: When you are feeling pressured, how easily can you stay in control?



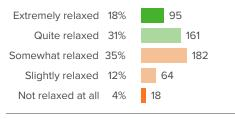
Favorable: **63%**

Q.2: How often are you able to pull yourself out of a bad mood?



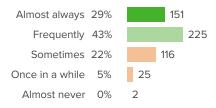
Favorable: 45%

Q.3: When everybody around you gets angry, how relaxed can you stay?



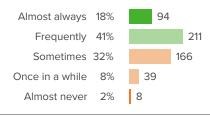
Favorable: 49%

Q.4: How often are you able to control your emotions when you need to?



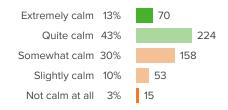
Favorable: 72%

Q.5: Once you get upset, how often can you get yourself to relax?



Favorable: 59%

Q.6: When things go wrong for you, how calm are you able to remain?



Favorable: 57%



Fall 2021 District 86 Social-Emotional Learning: Student Competency & Well-Being Measures Survey - Freshmen 21-22, Grades 6-12



Growth Mindset

Your average 61%

523 responses

District average:

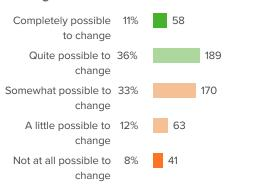
59%

Hinsdale Township High School

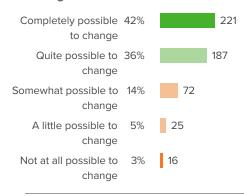
District 86 (IL)

How did people respond?

Q.1: In school, how possible is it for you to change: Being talented



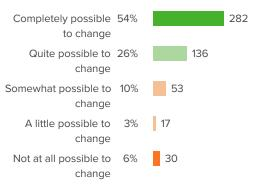
Q.2: In school, how possible is it for you to change: Putting forth a lot of effort



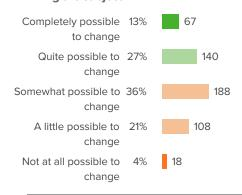
Favorable: 47%

Favorable: 78%

Q.3: In school, how possible is it for you to change: Behaving well in class



Q.4: In school, how possible is it for you to change: Liking the subject



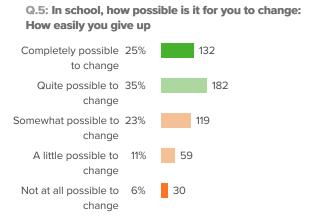
Favorable: **81%**

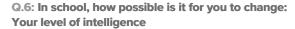
Favorable: 40%

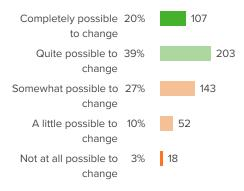


Fall 2021 District 86 Social-Emotional Learning: Student Competency & Well-Being Measures Survey - Freshmen 21-22, Grades 6-12









Favorable: **50%** Favorable: **59%**



Fall 2021 District 86 Social-Emotional Learning: Student Competency & Well-Being Measures Survey - Freshmen 21-22, Grades 6-12



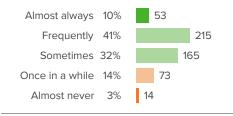
Positive Feelings

Your average
65%
523 responses

District average: **63%** Hinsdale Township High School District 86 (IL)

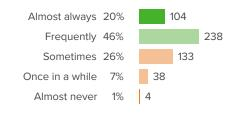
How did people respond?

Q.1: During the past week, how often did you feel excited?



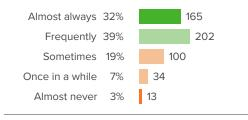
Favorable: 83%

Q.2: During the past week, how often did you feel happy?



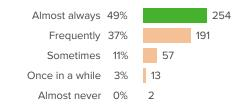
Favorable: 66%

Q.3: During the past week, how often did you feel loved?



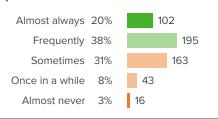
Favorable: 71%

Q.4: During the past week, how often did you feel safe?



Favorable: 49%

Q.5: During the past week, how often did you feel hopeful?



Favorable: 57%



Fall 2021 District 86 Social-Emotional Learning: Student Competency & Well-Being Measures Survey - Freshmen 21-22, Grades 6-12



Self-Efficacy

Your average

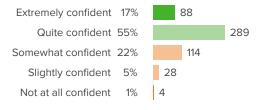
55%

523 responses

District average: **56%** Hinsdale Township High School District 86 (IL)

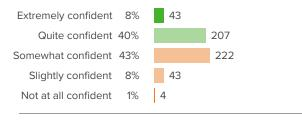
How did people respond?

Q.1: How confident are you that you can complete all the work that is assigned in your classes?



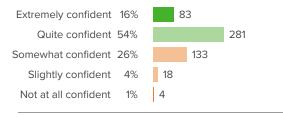
Favorable: 72%

Q.2: When complicated ideas are presented in class, how confident are you that you can understand them?



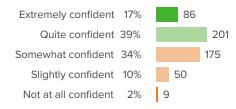
Favorable: 48%

Q.3: How confident are you that you can learn all the material presented in your classes?



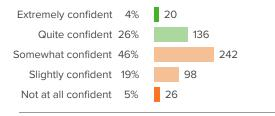
Favorable: 70%

Q.4: How confident are you that you can do the hardest work that is assigned in your classes?



Favorable: 55%

Q.5: How confident are you that you will remember what you learned in your current classes, next year?



Favorable: 30%



Fall 2021 District 86 Social-Emotional Learning: Student Competency & Well-Being Measures Survey - Freshmen 21-22, Grades 6-12



Self-Management

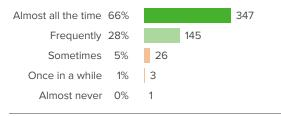
Your average

523 responses

79% Hinsdale Township High School District average: District 86 (IL)

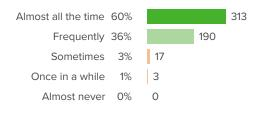
How did people respond?

Q.1: During the past 30 days...How often did you come to class prepared?



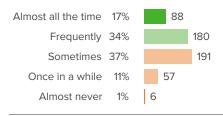
Favorable: 94%

Q.2: During the past 30 days...How often did you follow directions in class?



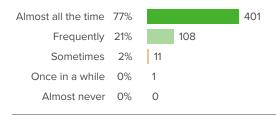
Favorable: 96%

Q.3: During the past 30 days...How often did you get your work done right away, instead of waiting until the last minute?



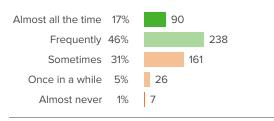
Favorable: 51%

Q.4: During the past 30 days...How often were you polite to adults?



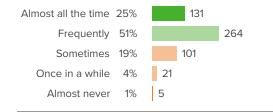
Favorable: 98%

Q.5: During the past 30 days...How often did you pay attention and resist distractions?



Favorable: 63%

Q.6: During the past 30 days...When you were working independently, how often did you stay focused?



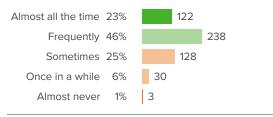
Favorable: 76%



Fall 2021 District 86 Social-Emotional Learning: Student Competency & Well-Being Measures Survey - Freshmen 21-22, Grades 6-12

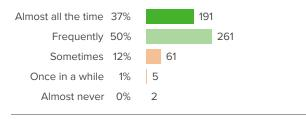


Q.7: During the past 30 days...How often did you remain calm, even when someone was bothering you or saying bad things?



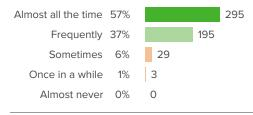
Favorable: 69%

Q.8: During the past 30 days...How often did you allow others to speak without interruption?



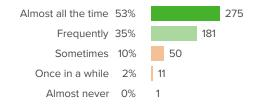
Favorable: 87%

Q.9: During the past 30 days...How often were you polite to other students?



Favorable: 94%

Q.10: During the past 30 days...How often did you keep your temper in check?



Favorable: 88%



Fall 2021 District 86 Social-Emotional Learning: Student Competency & Well-Being Measures Survey - Freshmen 21-22, Grades 6-12



Social Awareness

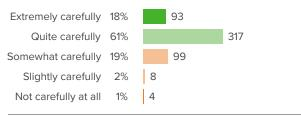
74%

523 responses

District average: 70% Hinsdale Township High School
District 86 (IL)

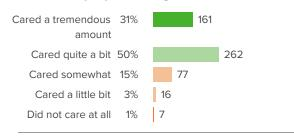
How did people respond?

Q.1: During the past 30 days...How carefully did you listen to other people's points of view?



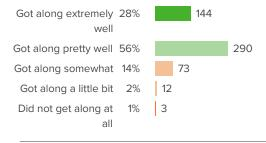
Favorable: **79%**

Q.2: During the past 30 days...How much did you care about other people's feelings?



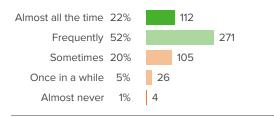
Favorable: 81%

Q.3: During the past 30 days...How well did you get along with students who are different from you?



Favorable: 83%

Q.4: During the past 30 days...How often did you compliment others' accomplishments?



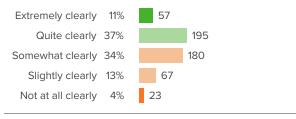
Favorable: 74%



Fall 2021 District 86 Social-Emotional Learning: Student Competency & Well-Being Measures Survey - Freshmen 21-22, Grades 6-12

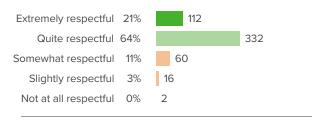


Q.5: During the past 30 days...How clearly were you able to describe your feelings?



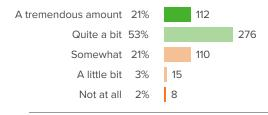
Favorable: 48%

Q.6: During the past 30 days...When others disagreed with you, how respectful were you of their views?



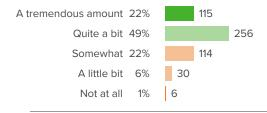
Favorable: 85%

Q.7: During the past 30 days...To what extent were you able to stand up for yourself without putting others down?



Favorable: 74%

Q.8: During the past 30 days...To what extent were you able to disagree with others without starting an argument?



Favorable: 71%



Supportive Relationships

Your average

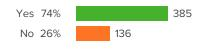
85%

523 responses

District average: **84%** Hinsdale Township High School District 86 (IL)

How did people respond?

Q.1: Do you have a teacher or other adult from school who you can count on to help you, no matter what?



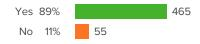
Favorable: 74%

Q.2: Do you have a family member or other adult outside of school who you can count on to help you, no matter what?



Favorable: 96%

Q.3: Do you have a friend from school who you can count on to help you, no matter what?



Favorable: 89%

Q.4: Do you have a teacher or other adult from school who you can be completely yourself around?



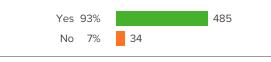
Favorable: 62%

Q.5: Do you have a family member or other adult outside of school who you can be completely yourself around?



Favorable: 93%

Q.6: Do you have a friend from school who you can be completely yourself around?



Favorable: 93%

Fall 2021 District 86 Social-Emotional Learning: Student Competency & Well-Being Measures Survey - Freshmen 21-22, Grades 6-12



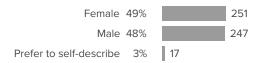
Background Questions



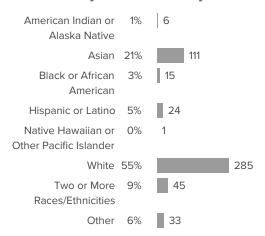
Q.1: What school do you attend?



Q.2: What is your gender?



Q.3: What is your race or ethnicity?



Q.4: Please indicate the primary language you speak at home. (Please indicate only one.)

